



personalization

You've contemplated this investment, and now you're ready for a personalized space that reflects your taste and lifestyle. A unique place where beauty balances intelligent design. It's with this in mind that Decorá offers one of the most extensive arrays of door styles, embellishments and finishes available.



Though our Midwest sensibilities come through in the sturdiness of our construction and the unparalleled quality of our cabinetry, our finish palettes span the globe with broad, beautiful colors representing an entire spectrum of wood tones, glazes and brushed finishes. Our comprehensive paint program offers 30 preselected, fail-safe choices, 2000+ Sherwin-Williams[®] paints, and in our quest to maximize personalization, a custom color program.

Mindful of your investment dollar, Decorá is not about fads or flash-in-the-pan trends. Our style sights are set on the long term appeal, quality and performance that your discriminating taste prefers.

daladier : maple mineral deposit (sherwin-williams' color) and custom color

22

*Style available in multiple outside profiles. For an interactive door style and finish selection guide, visit decoracabinets.com/products

CAMBRIDGE*





DALADIER

DAVENPORT \mathbf{O}









ALTMANN







ARTISAN* ARTISAN* 5-PIECE DRAWER FRONT OPTION

ATWATER*





door styles





decoracabinets.com 5

When opaque or painted finishes (Decora Color Collections, Sherwin-Williams or custom color) are specified, the door and/or drawer center panel may be constructed of Medium Density Fiberboard (MDF), except when Reserve, Vintage, Reserve Plus, Vintage Plus, Brushed Finishes, or Jet Opaque are specified. MDF provides a smoother finish when painted, and is more resistant to warping, expansion and contraction.



ATWATER*

GALLERIA



GIRARD





HARMONY*



HARMONY* SLAB DRAWER FRONT OPTION





AVIGNON*

C



BRAYDON MANOR





- alder **O** cherry

- maplemapleoak

AVAILABLE IN:

- **Q** quartersawn oak**Q** rustic alder

- 🕲 walnut

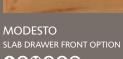
*Style available in multiple outside profiles. For an interactive door style and finish selection guide, visit decoracabinets.com/products

MARQUIS*

MAXWELL*

MAXWELL* SLAB DRAWER FRONT OPTION

MODESTO









HAWTHORNE







HUCHENSON*

HUCHENSON*









AVAILABLE IN:

- A alder
- cherry
 maple
 oak
- **Q** quartersawn oak**Q** rustic alder
- walnut



KINGSTON*



LEXINGTON* CO



LEXINGTON* \mathbf{O}



LEYDEN \mathbf{O}



MADISON*



PLAZA*



PLAZA*

5-PIECE FLAT DRAWER FRONT OPTION



5-PIECE RAISED DRAWER FRONT OPTION





*Style available in multiple outside profiles. For an interactive door style and finish selection guide, visit decoracabinets.com/products

TOULAN*

ROSLYN*



TREYBURN*



TREYBURN*











SAVANNAH C







SLOAN*





door styles

YARDLEY*



YARDLEY*



SLOAN*





TALA*



TOBI*




TOBI*



- cherry
 maple
 oak
- quartersawn oak
 rustic alder
 walnut

TREYBURN * *





CAMBRIDGE **



	Ť
-	

MODESTO ⁺ **Ø@@@@@**

YARDLEY * °

HARMON *



HARMONY * SLAB DRAWER FRONT OPTION

PLAZA * +



inset door sta	fles

BEADED & NON-BEADED INSET

AVAILABLE IN:

- A alder

- cherry
 maple
 oak
- **Q** quartersawn oak**Q** rustic alder
- walnut

HASKINS *



PRESCOTT *

-	

PRESCOTT * SLAB DRAWER FRONT OPTION

HASKINS * SLAB DRAWER FRONT OPTION



SIMSBURY *

HAWTHORNE *

*Beaded (left door) & Non-beaded (right door)

- *Style available in multiple outside profiles
- ⁺ Also available with 5-piece drawer front
- °Also available with slab drawer front
- For an interactive door style and finish selection guide, visit decoracabinets.com/products

All doors shown in Chantille

door profiles

STANDARD PROFILE OPTIONS



Taking personalization one step further, we offer a variety of shapes for the outside edge of your cabinet door. Talk to your designer to learn how a simple profile can completely change the look of your door style selection.

INSET PROFILE OPTIONS



decoracabinets.com | 13

Auminum frame door options

PROFILE STYLES



INSERT OPTIONS




METALLIC





brushed stainless steel look




BACKPAINTED GLASS


white gloss	white matte	sand gloss	sand matte
mocha gloss	mocha matte	bronze gloss	bronze matte
silver gloss	silver matte	charcoal gloss	charcoal matte
black gloss	black matte		

*Low iron option available.

PROFILE FINISHES



LEATHER






grey thunder buffalo

HIGH GLOSS PARAPAN®









now offering *walnut*

Our newest species addition to the Decorá family, Walnut provides beautiful, smooth grain variations with color ranging from deep chocolate to creamy light brown. As opposed to Cherry wood which darkens over time, Walnut will mellow and lighten in color as it ages. Walnut is available in every standard stain and with glazes and highlights on the Artisan, Galleria, Harmony, Marquis, Prescott, and Sloan door styles.



ALDER & RUSTIC ALDER

STAINS

STAINS						
			-new		X	
natural	pheasant	brandywine	shetland	fog	cliff	gunny
	-new				-new	
wheatfield	fennec	suede	mink	kindling	coyote	shadow
			-new		-new	
arlington	sepia	bombay	tannery	malbec	sumatra	teaberry
GLAZES natural bronze natural coffee	wheatfield bronze	coriander coffee brandywine coffee	wheatfield espresso brandywine espresso	arlington espresso		
HIGHLIGHTS*						
coffee	espresso	Fog, Gunny, Kindling, Mal	ıral. mbay, Brandywine, Cliff, Coyc bec, Mink, Natural, Pheasant, Tannery, Teaberry and Wheat	, Sepia, Shadow,		
SPECIALTY FIN	ISHES					
States of States						





amber luminaire

finishes

CHERRY

STAINS

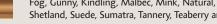
STAINS						
natural	wheatfield	pheasant	suede	gunny	fog	cliff
<u>-new</u>		-new				
shetland	brandywine	fennec	arlington	kindling	mink	shadow
Senen			AN I	new	-menv	
tannery	sepia	bombay	malbec	sumatra	coyote	teaberry
GLAZES						
			2353	-		
natural bronze	coriander coffee	sienna coffee	wheatfield espresso	brandywine espresso	arlington espresso	
natural coffee	wheatfield bronze	coriander espresso	mink espresso	brandywine coffee		
HIGHLIGHTS*						

Highlights shown on Natural.

Available on Arlington, Bombay, Brandywine, Cliff, Coyote, Fennec, Fog, Gunny, Kindling, Malbec, Mink, Natural, Pheasant, Sepia, Shadow, Shetland, Suede, Sumatra, Tannery, Teaberry and Wheatfield.

natural coffee

natural espresso



SPECIALTY FINISHES





amber luminaire

rousseau luminaire

Finish can mean a traditional wood stain with or without glaze, more colorful semi-translucent stain and glaze combinations, or paints with or without glaze. When layered over various wood types, the color variety is broad and chock full of possibility. Talk with your Decorá designer to understand how wood grain affects color, and peruse our pages and website for color inspiration.

MAPLE

STAINS

natural	wheatfield	pheasant	suede	gunny	fog
-nem		nen			-new
shetland	brandywine	fennec	kindling	shadow	coyote
	new				-nenv
sepia	tannery	malbec	bombay	teaberry	sumatra
GLAZES natural bronze	wheatfield bronze	coriander coffee	natural coffee		
HIGHLIGHTS	natural espresso	Highlights shown on Nat Available on Bombay, Bra Kindling, Malbec, Natura Sumatra, Tannery, Teaberr	ndywine, Coyote, Fennec, Fo I, Pheasant, Sepia, Shadow, S	g, Gunny, hetland, Suede,	

SEMI-TRANSLUCENT FINISHES







weathered jet*

angora

SPECIALTY FINISHES








irish crème

jet ember*

inishes

OAK & QUARTERSAWN OAK

STAINS



angora

turquoise

SPECIALTY FINISHES

irish crème

bourbon noir



turquoise rust



new



Standard Sheen v. Matte Sheen

sheen options

A choice in sheen can significantly alter the appearance of a door, especially those finished with medium to dark paints and stains where matte finishes are more noticeable. We have paired a Standard Sheen (top) with our new Matte Sheen (bottom) on this Modesto Cherry Mink door to illustrate the difference. Matte Sheen is available on all paints and stains - talk to your designer about the possibilities.



SHERWIN-WILLIAMS[®] AND CUSTOM COLOR



SHERWIN-WILLIAMS.

With more than 2000 paint colors available from the Sherwin-Williams[®] color palette to enhance your Maple or Oak door style, you'll be sure to find a color that is beyond ordinary. Add Black, Coffee, Espresso, Gunmetal, Pewter, Platinum or Twilight glaze, or layer Brushed Onyx, Brushed Pavestone or Brushed Saddle finish on painted Maple for true artistic interpretation.





custom color

Available on Maple and Oak door styles, Decorá offers the ultimate in flexibility with our Custom Color paint program. Regardless of your inspiration, we can match it! Choose to add Black, Coffee, Espresso, Gunmetal, Pewter, Platinum or Twilight glaze or layer Brushed Onyx, Brushed Pavestone or Brushed Saddle finish on painted Maple for maximum color interest.





MAPLE AND OAK PAINTS



distance



HIGHLIGHT OPTIONS AND BRUSHED FINISHES FOR PAINTS





Coffee, Espresso, and Platinum Highlights are available on all Color Collection finishes on Maple paints. Black Highlight is available on all Color Collection finishes on Maple with the exception of Jet.



When paints are ordered, the door center panel will be constructed of Medium Density Fiberboard (MDF), except when Reserve and Reserve Plus, Vintage and Vintage Plus, brushed finishes or Jet paint are specified. MDF provides a smoother finish when painted, and is more resistant to warping, expansion, and contraction. Highlighting not available on Marquis or Della door styles.



brushed finishes

Brushed Onyx, Brushed Pavestone, and Brushed Saddle: three hand-applied, luxuriously translucent finishes to layer over any Maple paint. Choose to pair them with paints in our Color Collection, the entire Sherwin-Williams® palette, or any custom color under the sun, for a completely personalized look that accentuates the fine craftsmanship found in every Decorá cabinet.






brushed onyx

Glazed and brushed examples are shown on Chantille. Brushed not available with highlighting.

mish techniques



highlighting options for stains

Coffee and Espresso Highlights are applied by hand to a wide variety of stains and wood types, bringing focus to the door and drawer profile details. See your designer for style, wood type and finish availability.





ceruse finishes

Adding depth and dimension to Oak, Quartersawn Oak and Walnut, Ceruse finishes are available in two colorways. Fresco a gray wash, and Relic - a black wash, are available on Cliff, Gunny and Kindling stains. Ceruse finishes feature a matte sheen, similar to furniture styling.



cliff fresco



cliff relic



gunny fresco



gunny relic



kindling relic

aging techniques



reserve & *veserve plus*

Reserve's light distressing uses wormholes, tiny dents and minor signs of wear. Reserve Plus adds more aggressive techniques like rasping and splits, artfully blended for a beautifully aged look.







WORMHOLES

DENTS

RASPING

MARS & SPLITS

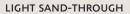
Not available with brushed finish technique or Della door style.





Vintage is a light sand-through technique designed to create a subtle, timeworn look. Vintage Plus is an aggressively burnished sand-through technique applied to corners and raised profiles, exposing the underlying wood.







AGGRESSIVE SAND-THROUGH

Not available on Unfinished, Natural, Natural Coffee Highlight, Natural Espresso Highlight, Irish Créme, Jet Ember, Turquoise Rust, or Weathered Jet. Not available with the brushed finish technique. Not available on Della door style.

TO SEE MORE DOOR STYLES AND FINISHES, VISIT

decoracabinets.com/products

Styles, product availability and construction may vary slightly from those shown in this book due to material availability and/or design evolution. Specifications are subject to change without notice. Customer service is available if your design requires verification of product availability and specifications.

Contro II

[[

Please note that paints featuring the same color name as your cabinetry are not guaranteed to be an exact color match. When seeking to match the color of your Decorá Cabinetry, take a cabinet door to your nearest Sherwin-Williams paint store to be color matched to reduce the likelihood of color variation. Exact color matching is not guaranteed, and MasterBrand Cabinets is not responsible for color discrepancies.

Product photography and illustrations have been reproduced as accurately as printing technologies permit. To ensure highest satisfaction, we strongly recommend you view an actual sample for best color, wood grain and finish representation.

Decorá[®] is a certified brand in the Kitchen Cabinet Manufacturers Association (KCMA) Environmental Stewardship Program. The program recognizes companies that demonstrate an ongoing commitment to environmental practices and sustainability.

Decorá[°] has a Limited Lifetime Warranty.

For terms and conditions, please visit: decoracabinets.com/warranty

Cabinet Care and Cleaning Instructions: masterbrand.com/care-and-cleaning

Front cover image: Huchenson Maple White Paint







decoracabinets.com #DecoraCabinets © 2019 MasterBrand Cabinets, Inc. All rights reserved.

05STYLFNSH12 2019-06/CNV/12.6M